Garanti BBVA in Numbers

36

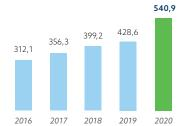


^{*} Active customers on - min. 1 login per quarter.

^{**} Includes shared and virtual POS.

ASSETS

(TL billion)



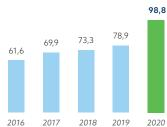
PERFORMING CASH LOANS

(TL billion)



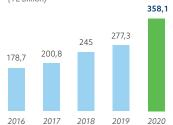
CONSUMER LOANS***

(TL billion)



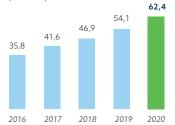
DEPOSITS

(TL billion)



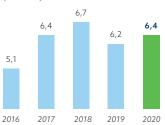
SHAREHOLDERS EQUITY

(TL billion)



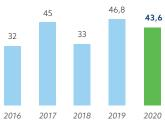
NET INCOME

(TL billion)



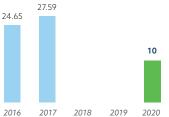
MARKET CAPITALIZATION

(TL billion)



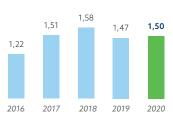
DIVIDEND PAYOUT RATIO

(%)



EARNINGS PER SHARE

(TL)



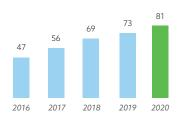
% OF RENEWABLES IN ENERGY PRODUCTION PORTFOLIO

(in new PF greenfield commitments)



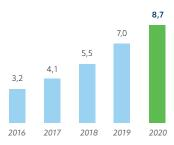
NUMBER OF PROJECTS SUBJECTED TO ENVIRONMENTAL AND SOCIAL RISK MANAGEMENT

SYSTEM (Cumulative)****



TOTAL LOANS GRANTED TO WOMAN ENTREPRENEURS

(Cumulative, TL billion)



Note: Per December 2020 BRSA Consolidated Financials.

^{***} Including consumer credit cards.

^{****} Numbers also include projects (i) that are not included in the scope of ESIAP but are assessed voluntarily, (ii) are in financial evaluation stage, and (iii) are assessed but not-funded projects.