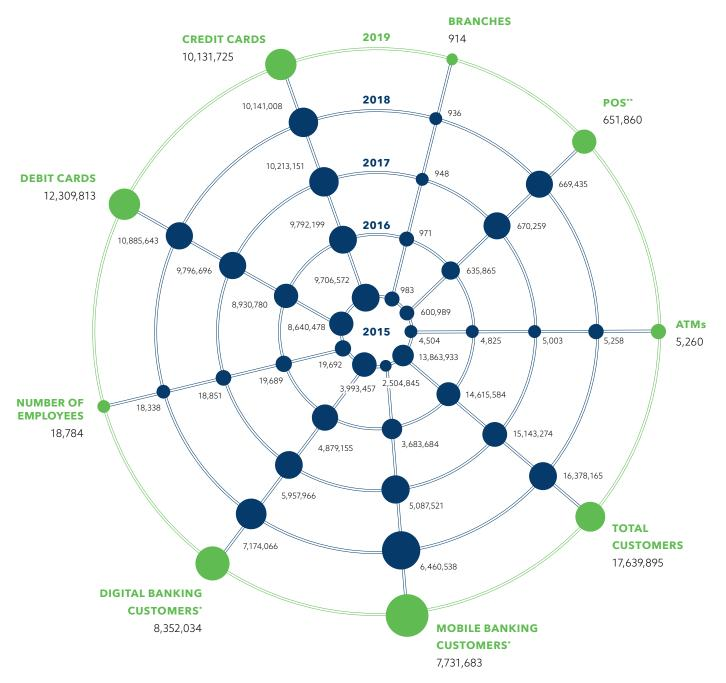
# GARANTI BBVA IN NUMBERS



 $<sup>{}^*\</sup>textit{Active customers on - min. 1 login per quarter}$ 

<sup>\*\*</sup> Includes shared and virtual POS.

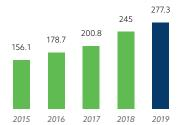
#### **ASSETS**

(TL billion)



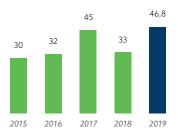
#### **DEPOSITS**

(TL billion)



#### **MARKET CAPITALIZATION**

(TL billion)



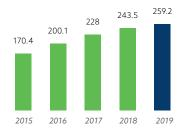
### % OF RENEWABLES IN ENERGY PRODUCTION PORTFOLIO

(in new PF greenfield commitments)



#### **PERFORMING CASH LOANS**

(TL billion)



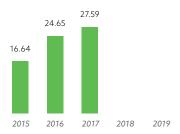
#### **SHAREHOLDERS EQUITY**

(TL billion)



#### **DIVIDEND PAYOUT RATIO**

(%)



# NUMBER OF PROJECTS SUBJECTED TO ENVIRONMENTAL AND SOCIAL RISK MANAGEMENT

**SYSTEM** (Cumulative)\*\*\*\*



#### **CONSUMER LOANS\*\*\***

(TL billion)



#### **NET INCOME**

(TL billion)



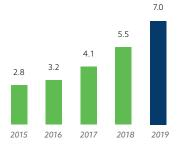
#### **EARNINGS PER SHARE**

(in TL)



## TOTAL LOAN GRANTED TO WOMAN ENTREPRENEURS

(Cumulative, TL)



<sup>\*\*\*</sup> Including consumer credit cards.

<sup>\*\*\*\*</sup> Numbers also include projects (i) that are not included in the scope of ESIAP but are assessed voluntarily, (ii) are in financial evaluation stage, and (iii) are assessed but not-funded projects.